

Preface

2020 - Key figures

Collection management

Archives supervision & advice

Digitisation

Service to the Public

Preface

It goes without saying that also for the State Archives 2020 was no ordinary working year. In March, archival institutions across Europe closed their doors to the public one by one. In Belgium, this occurred on 13 March 2020. The State Archives closed its reading rooms and entered a period of minimal services. The reopening took place in two steps: On Tuesday, 26 May 2020 for students and doctoral candidates, and on 16 June 2020 for the large public – always in compliance with applicable health regulations of course. Reading rooms were then closed for a second time in fall, more precisely on 26 October in Brussels and on 3 November in the rest of the country. About a month later, on 1 December, students, doctoral candidates and those who carry out archival research by virtue of their profession were admitted to the State Archives again, while other user groups had to wait until 5 January 2021.

All State Archives services could at all times be contacted however, for handling of correspondence, follow-up of reproduction orders, access to buildings for essential maintenance work, etc. And behind the scenes, no effort was spared to make records accessible online for research. *Retroconversion* – that is to say the conversion of analogue finding aids such as printed inventories into digital documents – was stepped up in 2020. More emphasis was also placed on making an ever increasing number of digitised records available online. Thanks to the ArchPoll online inquiry (30 March–9 April), users were able to have their say in which digitised records should get published online first.

In our new series Podcast@home, archivists shed light on the contents and possible uses of well-known and lesser known records kept at the State Archives. You can watch all videos on the **YouTube channel of the State Archives!**

The exceptional situation we are all living through has also left a trace in the annual figures: less visits to the reading rooms, hardly any public events, less transfers of records to the State Archives, etc. But: Improved digital access to the archives. The figures presented hereafter reflect the core business of our personnel working at the repositories in Brussels, Flanders and Wallonia, and at some of the Central Services. Nevertheless, a great many of services and activities carried out both on site and online are not taken into account in the annual facts and figures, for example in the departments of communication, digital archiving, and international relations, and the (scientific) activities deployed by the different directorates and the Data Protection Officer. For this reason, the criteria for measuring our activities shall be re-assessed in 2021.

Furthermore, the descriptions of our activities are very broad and therefore cover a large array of products and services. For example, the heading 'Articles/ publications' covers both short articles for the large public as well as extensive research papers.

It is thus our pleasure to invite all interested readers to visit our website **www.arch.be** in order to discover the vast diversity of tasks carried out by the State Archives and the scores of services and publications on offer. We hope that the present Facts & Figures 2020 encourage you to do so.

2020 - Key figures

		2020	2019	2018
Darsonnal	Personnel Members	259	266	269
Personnel	Full Time Equivalents (FTE)	227	233	238
Valuate and	Number of Volunteers	169	231	123
Volunteers	Number of work hours (online work not included)	19,106	37,916	19,738
Archive accretion	linear metres	5,949	7,199	8,023
Paper archives managed (cumulated figures)	linear metres	357,709	351,760	344,561
Archives described	linear metres of described archives	3,813	3,614	5,008
	Inspection visits	454	710	656
Archives supervision	Published disposal lists	21	40	10
	Linear metres of archives approved for destruction	26,171	35,275	37,216
	Reader cards	2,945	5,270	5,149
Reading room attendance	Work visits to the reading room	17,413	31,782	28,253
	Number of archive documents charged out in reading room	64,906	94,088	101,023
D. I. I + I (I + I I + I C + - + - A I I \	Number of publications	103	99	135
Publications (edited by the State Archives)	Number of pages published	8,746	11,458	12600
A rabinos dimitira ditana	Number of digital items (cumulated figures)	25,934,533	25,426,305	23,986,609
Archives: digitised items	Volume of digital items (in terabytes) (cumulated figures)	403	389	360
	Archive blocks	31,834	28,048	27,046
Archives described via our System of Archives	Archive units	15,902,745	15,332,136	14,759,354
Management (SAM) (cumulated figures)	Finding aids	25,176	24,142	23,155
	Archive producers	41,872	39,769	39,156
Coords and in as (supported for use)	Search persons: names listed	38,661,022	35,120,798	34,348,934
Search engines (cumulated figures)	Search archives - digital finding aids	15,900	13,759	12,470
www.arch.be	Unique visitors	344,072	302,565	290,036
www.arch.be	Pages viewed	1,369,386	1,245,153	1,281,989
	Unique visitors	591,952	535,124	521,540
search.arch.be	Pages viewed	148,979,901	132,825,544	119,223,173
Lunuu cagasama ba	Unique visitors	79,764	48,954	41,184
www.cegesoma.be	Pages viewed	205,576	183,301	171,105
Facebook pages	"Likes" (cumulated figures)	15,367	13,144	11,226
Newsletters	Subscribers (cumulated figures)	14,030	13,403	12,864
YouTube	Number of views	32,086	19,654	23,800

Collection management

Archives

ACQUISITIONS PER ARCHIVES REPOSITORY (in linear metres)	2020	2019	2018
O.D. 1 - State Archives in Flanders	3,074.27	1,466	2,624
Antwerp - Beveren	1,115.49	288.20	244
Bruges	324.35	323.45	1,004
Ghent	275.35	681.65	783
Hasselt	444.58	34.30	69
Kortrijk	96.09	38.30	149
Leuven	818.41	99.88	375
O.D. 2 - State Archives in Wallonia	1,784.33	3,622	2,826
Arlon (Saint-Hubert included)	108.75	187.87	
Liège	92.48	795.30	570
Louvain-la-Neuve	155.5	145.16	108
Mons	827.45	1,372.87	879
Namur	366.85	950.21	922
Tournai	20.3	84.95	37
Eupen	213	85.80	310
O.D. 3 - State Archives in Brussels	1,087.96	2,088	2,566
NAB - Section 4 + Section 5*	596.33	1,153.10	1,678
NAB 2	463.13	713.50	652
Archives of the Royal Palace	1.5	11.00	69
State Archives in Brussels	27	209.47	167
Archives Service for War Victims	0	1.40	/
O.D. 4 - CegeSoma	2.36	23	7
TOTAL ACCRUAL	5,949	7,199	8,023
TOTAL OF MANAGED ARCHIVES	357,709	351,760	344,561

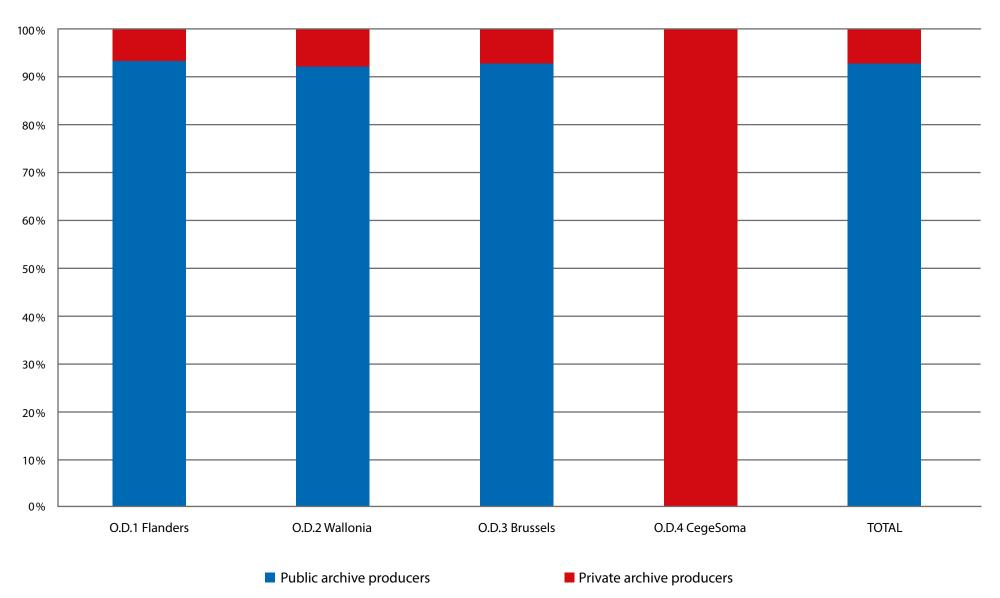
^{*} Section 4: Archives of Ancien Regime - Service to the public - Restoration workshop - Library; Section 5: Contemporary Archives.



ANALYSIS OF ACCRUAL	O.D.1 - Flanders	O.D.2 - Wallonia	O.D.3 - Brussels	O.D.4 - CegeSoma	TOTAL
Public archive producers	2,860.89	1,642.05	1,008.13	0	5,511.07
Legal deposit	2,767.15	1,152.13	1,008.13	0	4,927.41
Deposit	93.74	488.37	0	0	582.11
Restitution / donation	0	1.55	0	0	1.55
Acquisition	0	0.00	0	0	0.00
Private archive producers	213.38	142.28	79.83	2.36	437.85
Deposit	177.87	67.83	1	0	246.70
Donation	35.51	74.20	78.83	2.36	190.90
Acquisition	0	0.25	0	0	0.25
Public-sector archives until 1795	2.40	0.38	0	0	2.78
Public-sector archives from 1795	2,271.79	1,372.82	1,008.13	0	4,652.74
Courts and tribunals	802.78	372.98	26	0	1,201.76
Central departments of national/federal government	0	0	858.13	0	858.13
Central departments of community and regional governments	0	0	0	0	0.00
External services and public institutions of federal government	1,084.77	688.05	124	0	1,896.82
External services and public institutions of federated entities	2.00	1.50	0	0	3.50
Provinces	208.50	10.87	0	0	219.37
Regional and supra-local administrations	80.00	7.27	0	0	87.27
Municipalities and local administrations	93.74	292.15	0	0	385.89
Notarial archives	235.70	191.06	0	0	426.76
Archives from private organisations	210.43	125.34	79.83	2.36	417.96
Church organisations	177.92	43.15	1	0	222.07
Private organisations, associations, businesses	15.50	6.23	29	1.50	52.23
Families and private individuals	17.01	75.96	49.83	0.86	143.66
Collections	353.95	94.73	0	0	448.68
Church registers (and repertories) + Civil status registers (and tables)	351.00	90.10	0	0	441.10
Other document collections	2.95	4.63	0	0	7.58
TOTAL 2020	3,074.27	1,784.33	1,087.96	2.36	5,948.92
TOTAL 2019	1,466	3,622	2,088	23	7,199
TOTAL 2018	2,624	2,826	2,566	7	8,023

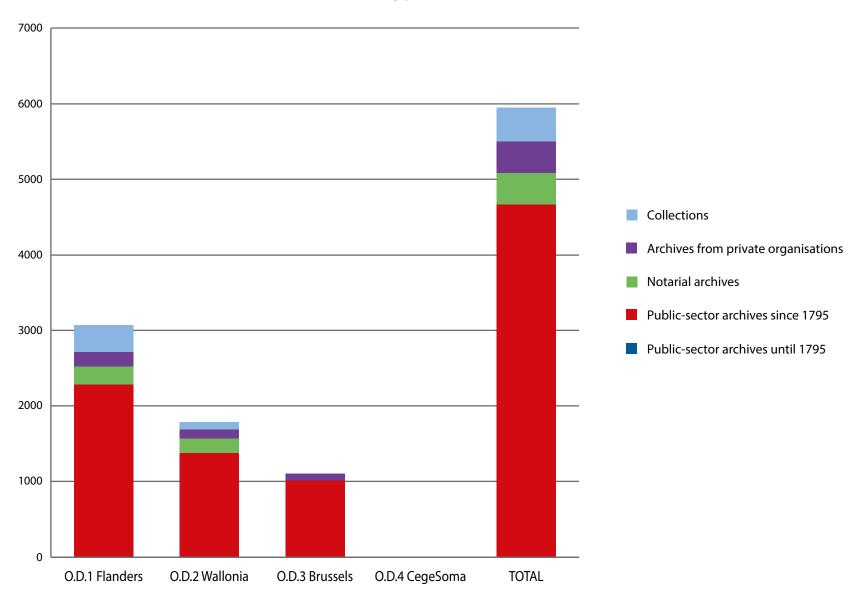
Archive accretion

Public/Private



Archive accretion

Type of accretion



ARCHIVAL DESCRIPTION	Archives described (linear metres)	Online finding aids
O.D. 1 - State Archives in Flanders	2,150	1,077
Antwerp - Beveren	152.25	289
Bruges	692.75	77
Ghent	96.21	545
Hasselt	717.5	100
Kortrijk	153.41	15
Leuven	337.61	51
O.D. 2 - State Archives in Wallonia	1,455	3,598
Arlon (Saint-Hubert included)	62.00	523
Liège	177.45	2,631
Louvain-la-Neuve	145.00	139
Mons	444.65	86
Namur	379.15	71
Tournai	8.50	24
Eupen	238.60	124
O.D. 3 - State Archives in Brussels	207	122
NAB - Section 4	15.00	0
NAB - Section 5	55.70	6
NAB 2	80.00	3
Archives of the Royal Palace	35.00	0
State Archives in Brussels	21.57	113
Archives Service for War Victims	0.00	0
O.D. 4 - CegeSoma	1	0
TOTAL 2020	3,813	4,797
TOTAL 2019	3,614	1,343
TOTAL 2018	5,008	1,889



PRESERVATION	(Re-)packaged archives (linear metres)	Restorations carried out internally (items)*	Restorations carried out externally (items)
O.D. 1 - State Archives in Flanders	2,864	/	2,078
Antwerp - Beveren	1,887.03		0
Bruges	94.92		52
Ghent	483.74		2,023
Hasselt	29.38		0
Kortrijk	107.36		0
Leuven	261.99		3
O.D. 2 - State Archives in Wallonia	2,550	1	436
Arlon (Saint-Hubert included)	325.00		0
Liège	77.00		435
Louvain-la-Neuve	52.00		0
Mons	1,232.85		0
Namur	619.00		1
Tournai	6.00		0
Eupen	238.60		0
O.D. 3 - State Archives in Brussels	958	56	2,089
NAB - Section 4	222.50	56	0
NAB - Section 5	359.00	/	0
NAB 2	88.00	/	2,089
Archives of the Royal Palace	32.00	/	0
State Archives in Brussels	71.00	/	0
Archives Service for War Victims	185.50	/	0
O.D. 4 - CegeSoma	33	1	0
TOTAL 2020	6,405	56	4,603
TOTAL 2019	15,544	139	760
TOTAL 2018	6,962	374	2,441

^{*} Carried out by the restoration workshop of the National Archives.

Library

COLLECTION MANAGEMENT	Increase in number of titles	Increase in linear metres	Current magazine subscriptions
O.D. 1 - State Archives in Flanders	931	47.95	97
Antwerp - Beveren	288	2.44	27
Bruges	198	37.90	16
Ghent	70	1.46	3
Hasselt	33	2.50	28
Kortrijk	226	1.99	23
Leuven	116	1.66	0
O.D. 2 - State Archives in Wallonia	4,600	156.56	82
Arlon (Saint-Hubert included)	349	4.50	42
Liège	103	89.49	0
Louvain-la-Neuve	89	0.85	0
Mons	46	1.12	8
Namur	2,262	34.10	21
Tournai	15	0.50	11
Eupen	1,736	26.00	0
O.D. 3 - State Archives in Brussels	301	7.95	120
NAB – Central Library	234	5.60	120
NAB 2	33	1.00	0
Archives of the Royal Palace	26	0.85	0
State Archives in Brussels	0	0.00	0
Archives Service for War Victims	8	0.50	0
O.D. 4 - CegeSoma	859	18.50	85
TOTAL 2020	6,691	231	384
TOTAL 2019	4,945	168	369
TOTAL 2018	8,885	122	493

Archives supervision & advice

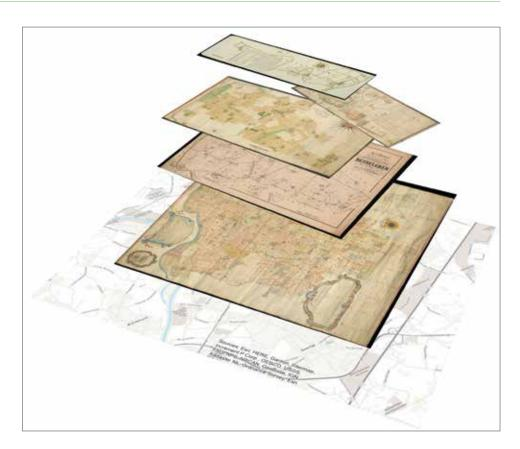
PARTNER OF ARCHIVE PRODUCERS	Number of visits to archive producers*	Published disposal lists	Archives approved for destruction (linear metres)
Section Archives Supervision & Advice	34	18	2,039
O.D. 1 - State Archives in Flanders	196	0	13,354
Antwerp - Beveren	56	0	3,131.00
Bruges	5	0	2,105.55
Ghent	120	0	3,604.06
Hasselt	2	0	1,473.00
Kortrijk	3	0	561.76
Leuven	10	0	2,479.00
O.D. 2 - State Archives in Wallonia	192	3	7,464
Arlon (Saint-Hubert included)	111.5	0	426.44
Liège	28.5	0	820.11
Louvain-la-Neuve	3	0	1,189.50
Mons	18	0	2,959.71
Namur	16	3	1,927.55
Tournai	6	0	121.50
Eupen	9	0	19.00
O.D. 3 - State Archives in Brussels	32	0	3,314
NAB - Section 4	4	0	0.00
NAB - Section 5	16	0	See Archives Supervision
NAB 2	6	0	168.00
Archives of the Royal Palace	0	0	0.00
State Archives in Brussels	6	0	3,146.10
Archives Service for War Victims	0	0	0.00
O.D. 4 - CegeSoma	1	1	1
TOTAL 2020	454	21	26,171
TOTAL 2019	710	40	35,275
TOTAL 2018	656	10	37,216


^{*} unit: half workday.

Digitisation

DIGITISING ARCHIVES & MAKING THEM ACCESSIBLE ONLINE (cumulative figures)	2020	2019	2018
Archives: digitised items	·		
Number of digitised inventories	228,679	218,526	209,846
Number of digital items	25,934,533	25,426,305	23,986,609
Volume of digital items (in terabytes)	403	389	360
Archives made digitally accessible via System of A	Archives Mana	gement (SAN	1)
Archive blocks	31,834	28,048	27,046
Archive units	15,902,745	15,332,136	14,759,354
Finding aids	25,176	24,142	23,155
Archive producers	41,872	39,769	39,156
Search engine "Search engine"			
Names recorded	38,661,022	35,120,798	34,348,934
Records analysed	12,515,414	11,513,699	11,256,000
Volunteer projects	110	97	96
Search engine "Search archives"			
Finding aids*	23,018	22,840	23,149
Digital finding aids**	15,900	13,759	12,470
Search engine "Search archive producers"			
Archive producers	35,098	35,098	35,098
Belgian contribution to APE, coordinated by the S	State Archives		
Associated Belgian archive institutions	79	79	78
Integrated search instruments	29,008	28,273	27,235
Description units recorded	8,862,750	8,824,229	8,126,744

The figures shown in the table above are cumulative figures. Decreases can be due to the elimination of duplicate items, the merging of finding aids or the erasure of superfluous or null items/files.





^{*} Finding aids are the total number of (printed) inventories, transfer lists, archive check-lists,... integrated in the archives management system of the State Archives (therefore not publicly accessible online).

^{** &}quot;Digital finding aids" are finding aids available in digital format via http://search.arch.be.

DIGISATION PER STATE ARCHIVES REPOSITORY	Number of scans on demand	Number of scans for own projects
O.D. 1 - State Archives in Flanders	35,823	21,928
Antwerp - Beveren	398	0
Bruges	15,608	0
Ghent	7,514	0
Hasselt	880	0
Kortrijk	641	0
Leuven	10,782	21,928
O.D. 2 - State Archives in Wallonia	25,478	36,121
Arlon (Saint-Hubert included)	550	250
Liège	9,398	15,443
Louvain-la-Neuve	124	0
Mons	4,465	0
Namur	10,389	800
Tournai	108	3,115
Eupen	444	16,513
O.D. 3 - State Archives in Brussels	50,385	4,140
NAB - Section 4	23,096	3,000
NAB - Section 5	with Section 4	0
NAB 2	15,828	1,140
Archives of the Royal Palace	456	0
State Archives in Brussels	8,393	0
Archives Service for War Victims	2,612	0
O.D. 4 - CegeSoma	3,441	333
TOTAL 2020	115,127	62,522
TOTAL 2019	95,275	95,365
TOTAL 2018	105,905	228,722





Service to the Public


READERS AND READING ROOM ATTENDANCE	Number of reader cards/ individual visits	Number of work visits in a reading room	Number of archival items charged out in reading room	Number of press clippings/ magazines/library items charged out
O.D. 1 - State Archives in Flanders	985	9,104	32,627	
Antwerp - Beveren	225	2,194	8,602	
Bruges	166	2,072	8,556	
Ghent	233	1,370	8,875	
Hasselt	114	347	502	
Kortrijk	101	1,120	2,714	
Leuven	146	2,001	3,378	
O.D. 2 - State Archives in Wallonia	857	4,123	9,712	
Arlon (Saint-Hubert included)	144	779	1,327	
Liège	207	1,285	1,895	
Louvain-la-Neuve	119	422	886	
Mons	141	775	3,331	
Namur	144	520	1,648	
Tournai	46	161	301	
Eupen	56	181	324	
O.D. 3 - State Archives in Brussels	1,070	3,721	21,600	
NAB - Section 4 + Section 5	459	2,070	11,335	
NAB 2	305	836	5,145	
Archives of the Royal Palace	49	101	1,447	
State Archives in Brussels	94	523	1,768	
Archives Service for War Victims	163	191	1,905	
O.D. 4 - CegeSoma	33	465	967	575
TOTAL 2020	2,945	17,413	64,906	575
TOTAL 2019	5,270	31,782	94,088	1,089
TOTAL 2018	5,149	28,253	101,023	4,415

SCIENTIFIC SERVICE TO THE PUBLIC	Number of expert questions
O.D. 1 - State Archives in Flanders	4,429
Antwerp - Beveren	581
Bruges	1,470
Ghent	1,334
Hasselt	307
Kortrijk	323
Leuven	414
O.D. 2 - State Archives in Wallonia	5,688
Arlon (Saint-Hubert included)	400
Liège	2,506
Louvain-la-Neuve	438
Mons	726
Namur	1,031
Tournai	346
Eupen	241
O.D. 3 - State Archives in Brussels	5,304
NAB - Section 4	308
NAB - Section 5	1,232
NAB 2	2,022
Archives of the Royal Palace	135
State Archives in Brussels	475
Archives Service for War Victims	1,132
O.D. 4 - CegeSoma	1,832
TOTAL 2020	17,253
TOTAL 2019	15,722
TOTAL 2018	19,917





PUBLIC SCIENTIFIC ACTIVITIES (conferences, colloquia workshops, book presentations, papers, etc.)	' Number of activities	Number of visitors
O.D. 1 - State Archives in Flanders	9	388
Antwerp - Beveren	3	218
Bruges	0	0
Ghent	0	0
Hasselt	2	20
Kortrijk	0	0
Leuven	4	150
O.D. 2 - State Archives in Wallonia	8	667
Arlon (Saint-Hubert included)	0	0
Liège	2	102
Louvain-la-Neuve	1	45
Mons	0	0
Namur	4	510
Tournai	0	0
Eupen	1	10
O.D. 3 - State Archives in Brussels	0	0
NAB - Section 4	0	0
NAB - Section 5	0	0
NAB 2	0	0
Archives of the Royal Palace	0	0
State Archives in Brussels	0	0
Archives Service for War Victims	0	0
O.D. 4 - CegeSoma	3	242
TOTAL 2020	20	1,297
TOTAL 2019	81	3,852
TOTAL 2018	84	3,211



EXPOSITIONS (at the State Archives)	Number of exhibitions	Number of visitors
O.D. 1 - State Archives in Flanders	1	125
O.D. 2 - State Archives in Wallonia	8	597
O.D. 3 - State Archives in Brussels	0	0
O.D. 4 - CegeSoma	0	0
TOTAL 2020	9	722
TOTAL 2019	16	3,786
TOTAL 2018	6	2,743

^{*} The State Archives also organises or collaborates in extramural exhibitions. Example: Exposition 'Historische blik op het Leuvense gerechtsgebouw' from 10 October 2020 to 25 April 2021 at the recently renovated Palace of Justice for which the State Archives lended a number of documents.



GUIDED TOURS	Number of guided tours	Number of visitors
O.D. 1 - State Archives in Flanders	15	205
Antwerp - Beveren	0	0
Bruges	3	40
Ghent	7	117
Hasselt	2	20
Kortrijk	0	0
Leuven	3	28
O.D. 2 - State Archives in Wallonia	12	325
Arlon (Saint-Hubert included)	1	20
Liège	0	0
Louvain-la-Neuve	1	7
Mons	1	11
Namur	9	287
Tournai	0	0
Eupen	0	0
O.D. 3 - State Archives in Brussels	8	84
NAB - Section 4	4	22
NAB - Section 5	1	18
NAB 2	3	44
Archives of the Royal Palace	0	0
State Archives in Brussels	0	0
Archives Service for War Victims	0	0
O.D. 4 - CegeSoma	2	24
TOTAL 2020	37	638
TOTAL 2019	101	1,514
TOTAL 2018	81	1,640

OPEN HERITAGE AND MONUMENT DAYS	Number of events	Number of visitors
O.D. 1 - State Archives in Flanders	1	300
Antwerp - Beveren	0	0
Bruges	0	0
Ghent	0	0
Hasselt	0	0
Kortrijk	0	0
Leuven	1	300
O.D. 2 - State Archives in Wallonia	0	0
Arlon (Saint-Hubert included)	0	0
Liège	0	0
Louvain-la-Neuve	0	0
Mons	0	0
Namur	0	0
Tournai	0	0
Eupen	0	0
O.D. 3 - State Archives in Brussels	0	0
NAB - Section 4	0	0
NAB - Section 5	0	0
NAB 2	0	0
Archives of the Royal Palace	0	0
State Archives in Brussels	0	0
Archives Service for War Victims	0	0
O.D. 4 - CegeSoma	0	0
TOTAL 2020	1	300
TOTAL 2019	10	2,302
TOTAL 2018	5	2,686

EXTERNAL SCIENTIFIC ACTIVITIES	Scientific articles/ publications*	Scientific activities
O.D. 1 - State Archives in Flanders	71	10
Antwerp - Beveren	5	2
Bruges	3	0
Ghent	1	2
Hasselt	25	5
Kortrijk	7	0
Leuven	30	1
O.D. 2 - State Archives in Wallonia	7	14
Arlon (Saint-Hubert included)	1	4
Liège	2	6
Louvain-la-Neuve	0	0
Mons	0	1
Namur	0	3
Tournai	4	0
Eupen	0	0
O.D. 3 - State Archives in Brussels	9	11
NAB - Section 4	1	1
NAB - Section 5	3	1
NAB 2	2	9
Archives of the Royal Palace	0	0
State Archives in Brussels	3	0
Archives Service for War Victims	0	0
O.D. 4 - CegeSoma	29	48
TOTAL 2020	116	83
TOTAL 2019	113	150
TOTAL 2018	269	209

^{*}The media have extensively covered the State Archives in various articles and reports.

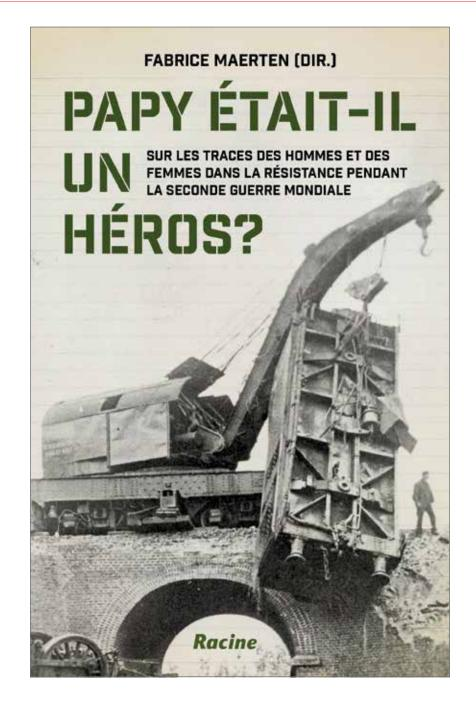
VALORISATIO	N - ACCESS - COMMUNICATION	2020	2019	2018
		WEBSITES*		
	Number of registered visitors (accounts created)	242,144	218,961	198,690
	Number of visitors	591,952	535,124	521,540
search.arch.be	Number of visits	2,634,588	2,235,469	2,125,093
	Number of pages viewed	148,979,901	132,825,544	119,223,173
	Number of visitors	344,072	302,565	290,036
www.arch.be	Number of visits	552,371	496,584	502,617
	Number of pages viewed	1,369,386	1,245,153	1,281,989
	Number of visitors	79,764	48,954	41,184
vww.cegesoma.be	Number of visits	80,202	68,675	60,995
-	Number of pages viewed	205,576	183,301	171,105
	Number of visitors	10,427	11,241	12,806
warpress.cegesoma.be	Number of visits	14,864	14,780	17,246
	Number of pages viewed	153,623	124,010	124,700
	Number of visitors	114,057	91,071	47,275
www.belgiumwwii.be	Number of visits	152,660	119,654	62,865
5	Number of pages viewed	341,610	306,784	189,400
	Number of visitors	36,219	31,931	32,364
www.journalbelgianhistory.be	Number of visits	43,645	36,690	37,402
, , ,	Number of pages viewed	88,591	74,298	76,093
		IEWSLETTERS	,	,
	Subscribers Dutch version	6,511	6,412	6,232
State Archives Newsletter	Subscribers French version	5,934	5,873	5,710
	Total (State Archives)	12,445	12,285	11,942
	Subscribers Dutch version	781	563	466
	Subscribers French version	645	475	383
CegeSoma Newsletter	Subscribers English version	159	80	73
_	Total (CegeSoma)	1,585	1,118	922
	Total Newsletter subscribers	14,030	13,403	12,864
		FACEBOOK		,
Facebook pages of	www.facebook.com/rijksarchief	5,154	4,431	3,826
the State Archives	www.facebook.com/archives.etat	8,001	6,631	5,783
acebook page of CegeSoma	www.facebook.com/Cegesoma	2,212	2,082	1,617
<u> </u>	Total of "Likes" on Facebook	15,367	13,144	11,226
	'	YOUTUBE	,	,
	Number of videos (own productions)	17	0	5
ouTube channel of	Number of views on YouTube channel	32,086	19,654	23,800
the State Archives	Viewing time (in minutes)	123,018	89,460	·

^{*}The State Archives also manages a number of websites dedicated to individual projects or exhibitions.

FURTHER TRAINING	Number of training activities attended (unit: half workday)	Number of training activities provided (unit: half workday)	Number of participants to training activities provided
O.D. 1 - State Archives in Flanders	41	18	245
Antwerp - Beveren	10	0	0
Bruges	8	0	0
Ghent	5	18	245
Hasselt	5	0	0
Kortrijk	3	0	0
Leuven	10	0	0
O.D. 2 - State Archives in Wallonia	29	12	21
Arlon (Saint-Hubert included)	24	12	21
Liège	0	0	0
Louvain-la-Neuve	2	0	0
Mons	2	0	0
Namur	1	0	0
Tournai	0	0	0
Eupen	0	0	0
O.D. 3 - State Archives in Brussels	36	3	26
NAB - Section 4	15	2	21
NAB - Section 5	2	0	0
NAB 2	12	1	5
Archives of the Royal Palace	1	0	0
State Archives in Brussels	6	0	0
Archives Service for War Victims	0	0	0
O.D. 4 - CegeSoma	19	0	0
TOTAL 2020	125	33	292
TOTAL 2019	169	32	681
TOTAL 2018	261	39	730

FACTS & FIGURES 2020 23

LOANS	Number of items lent for exhibitions (internal and external)
O.D. 1 - State Archives in Flanders	26
Antwerp - Beveren	0
Bruges	6
Ghent	5
Hasselt	5
Kortrijk	0
Leuven	10
O.D. 2 - State Archives in Wallonia	34
Arlon (Saint-Hubert included)	0
Liège	29
Louvain-la-Neuve	0
Mons	1
Namur	3
Tournai	1
Eupen	0
O.D. 3 - State Archives in Brussels	44
NAB - Section 4 + Section 5	30
NAB 2	14
Archives of the Royal Palace	0
State Archives in Brussels	0
Archives Service for War Victims	0
O.D. 4 - CegeSoma	0
TOTAL 2020	104
TOTAL 2019	398
TOTAL 2018	393



Imprint

Responsible editor Karel Velle, National Archivist

Co-ordination and editing Karin Van Honacker, Head of International and External Relations at the State Archives

Lay-out Jan Fabri, Print Shop and Design at the State Archives

English version Alexander Hezel, translator at the State Archives

Publication date March 2021
State Archives website www.arch.be